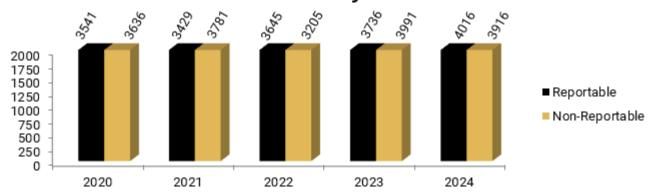


Year to Date Statistical Report

Comparisons for the Month of: March

Calls for Service	2020	2021	2022	2023	2024	% Difference 2023 -2024
Reportable	3541	3429	3645	3736	4016	7.5%
Non-Reportable	3636	3781	3205	3991	3916	-1.9%
Total	7177	7210	6850	7727	7932	2.7%

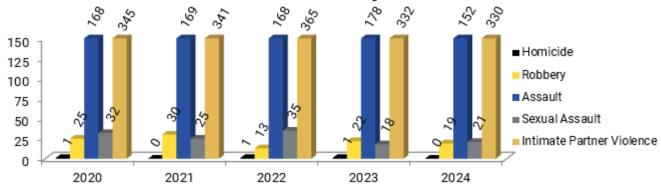
Calls for Service - January to March 2024



Crimes of Violence

Homicide	1	0	1	1	0	-100.0%
Robbery	25	30	13	22	19	-13.6%
Assault	168	169	168	178	152	-14.6%
Sexual Assault	32	25	35	18	21	16.7%
Intimate Partner Violence*	345	341	365	332	330	-0.6%

Crimes of Violence - January to March 2024



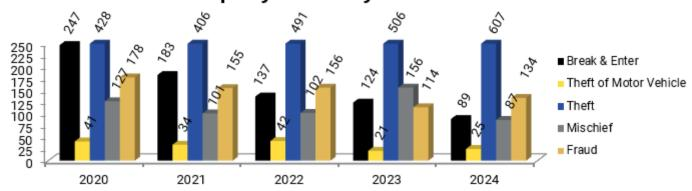


Year to Date Statistical Report

Comparisons for the Month of: March

Crimes of Property	2020	2021	2022	2023	2024	% Difference 2023 -2024
Break & Enter Total	247	183	137	124	89	-28.2%
~Business	67	28	20	27	33	22.2%
~Residence	158	118	106	88	45	-48.9%
~Other	22	37	11	9	11	22.2%
Attempt Break & Enter**	21	16	10	20	4	-80.0%
Attempt ~ Business	-	-	-	5	1	-80.0%
Attempt ~ Residence	-	-	-	15	1	-93.3%
Attempt ~ Other	-	-	-	0	0	0.0%
Theft of Motor Vehicle	41	34	42	21	25	19.0%
Attempt Theft of Motor Vehicle**	1	1	1	0	0	0.0%
Theft	428	406	491	506	607	20.0%
Shoplifting [^]	106	131	227	204	409	100.5%
Theft from Motor Vehicle [^]	210	122	155	159	101	-36.5%
Mischief	127	101	102	156	87	-44.2%
Fraud	178	155	156	114	134	17.5%

Crimes of Property - January to March 2024



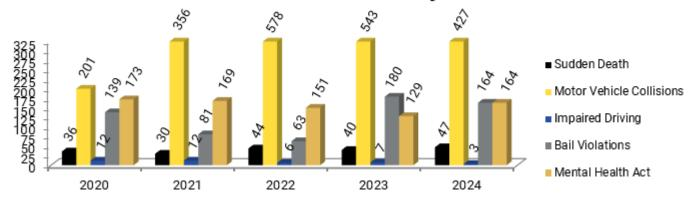


Year to Date Statistical Report

Comparisons for the Month of: March

<u>Others</u>	2020	2021	2022	2023	2024	% Difference 2023 -2024
Sudden Death	36	30	44	40	47	17.5%
Motor Vehicle Collisions	534	356	578	543	427	-21.4%
~Fatalities	0	0	0	0	0	0.0%
~Injuries	56	26	48	53	33	-37.7%
Impaired Driving	12	12	6	7	3	-57.1%
Bail Violations	139	81	63	180	164	-8.9%
Mental Health Act	173	169	151	129	159	23.3%

Other Calls for Service - January to March 2024



NOTE: Statistical classification revisions cause figures to change perpetually.

Prepared by: Breanna Hamilton Statistics Clerk

Approved by: Hugh Stevenson Chief of Police

Date:

22-May-24

^{*}Portions may be contained in Assaults

^{**}Totals included in primary classification

[^]Portions may be contained in Thefts